

Product Data Sheet

Mini-X-Dust Protection

Control System for **Dust Protection**

For enclosures **1XDP/** /

X-Pressurizing Class II Division 1 Group E, F & G Ex pD Pressurizing Zone 21 IECEx Category 2 D ATEX



OPERATION

If combustible dust has accumulated within the protected enclosure, the protected enclosure shall be opened and the dust removed before pressurization is applied.

With the protected enclosure door closed the compressed air or inert gas can be applied to the MiniPurge Dust Protection system. By adjusting the flow control valve a positive pressure is then obtained within the enclosure. Red (Alarm) Green (Pressurized). At this stage power to the protected enclosure can be automatically applied via the MIU.

COMPONENTS

The Dust Protection system has two components. The Control Unit controls the air flow and monitors the pressure. The Relief Valve (RLV) provides the over-protection for the enclosure. Preferred options are the Panel Mount or the Back Plate designs. Panel Mount fits directly into the wall of the enclosure with minimum external space. Back Plate mounts either directly onto the outside of or remote from the enclosure.

FEATURES

- + One Model number: includes Control Unit and Relief Valve
- + Simple integrated mounting with no additional piping or labor
- + IECEx & ATEX approved to IEC 61241-4 and FM approved to NFPA 496
- + Clear visual local status indicator
- + Remote Alarm contacts

COMMON SPECIFICATION

The Control Unit:

Purge Medium: Compressed air or Inert Gas, clean and dry.

Supply Pressure: 60 psi (4 bar)

Maximum Working Pressure: 115 psi (8 bar) Temperature Range: -20°C, -4°F to 55°C, 131°F

Supply Inlet: $\frac{1}{4}$ " NPT(F) Connected with $\frac{1}{2}$ " (12mm) O/D [Min. $\frac{3}{8}$ " (10mm) I/D] pipe. 33ft (10 meter) max. length.

Relief Valve RLV25 (Full 1" bore)

Magnetic operation (patented) with integral spark arrestor. Opening pressure 1 kPa, 10 mbar, 4" WC

Alarm Indicators: "Alarm" Red Indicates Low Pressure.

Green Indicates Pressure OK

Low Pressure Sensor "Alarm": setting 1" WC (2.5 mbar)

Permissible Enclosure Leakage: 2 scfm (60 Nl/min)

Materials of Construction

Control Unit: 316L stainless steel mounting plate.

Relief Valve: 316L stainless steel.

Weight: 5 lb (2.4kg) approx

www.expoworldwide.com

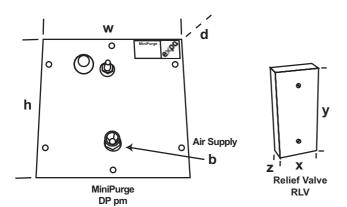


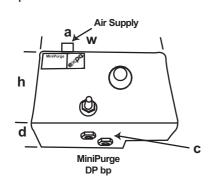






Technical Specification Mini-X-Purge





Dimensions/Spec.		1XDP/pm/		1XDP/bp/	
Width	w	7.9"	200mm	7.8"	197mm
Height	h	7.9"	200mm	5.0"	127mm
Depth	d	2.4"	62mm	3.1"	79mm
RLV Width	Х	2.4"	62mm	2.4"	62mm
RLV Height	у	5.2"	133mm	5.2"	133mm
RLV Depth	z	1.3"	33mm	1.3"	33mm
Fitting Length	а	1.0"	25mm	0.4"	11mm
Fitting NPT	b	1/ ₄ "		1/4"	
Signals NPT	С	¹ / ₈ "		1/ ₈ "	

COMMON SPECIFICATION

Location of Control Unit.

Panel Mount

Model No. 1XDP/pm/PO or /IS

Control Unit Location: Side or Front of pressurized enclosure

Back Plate

Model No. 1XDP/bp/PO or /IS

Control Unit Location: Top, Side or Bottom of

pressurized enclosure

Warning Label (Loose) for User's calibration details, for mounting the pressurized enclosure.

"Alarm" Remote / Power Outputs:-

/PO "Pneumatic Outputs"

Single output for Pressurize OK and Power On. Main supply 60 psi (4 bar)

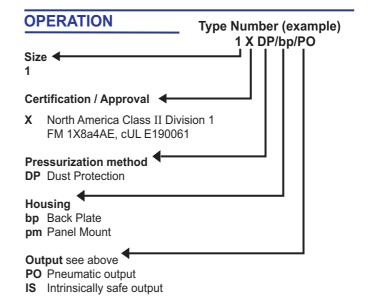
No output "Alarm" & Power disconnect.

/IS Dry contacts for switching intrinsically safe circuits. "Alarm" & Power disconnect. contacts open.

"Pressurized" & "Power On". Contacts closed.

NOTE:

MIU (MiniPurge Interface Unit) when used with a 1XDP/__/PO When using the 1XDP/__/PO option the MIU (Data Sheet MPIFU) can be used for the Remote Alarm and Power Disconnect. The single pneumatic output from the Control Unit should be piped via a 'T' piece to the "Alarm"/"Pressurized" actuator and the Power Disconnect actuator on the MIU.





Expo Technologies Ltd

Summer Road, Thames Ditton, Surrey, KT7 0RH, UK

T +44 (0) 20 8398 8011 **F** +44 (0) 20 8398 8014

E sales@expoworldwide.com

Expo Technologies Inc

9140 Ravenna Road Unit 3, Twinsburg, OH 44087, USA

T 888-NFPA-496 (Toll Free)

F +1 440 247 5409

E sales.na@expoworldwide.com

www.expoworldwide.com

Expo Technologies reserve the right to amend data given here without prior notice. ©2003 Expo Technologies. Mini-Z-Purge™ is a trademark of Expo Technologies.